References

- [1] Wikipedia , *Artificial cardiac pacemaker* [online], Available: http://en.wikipedia.org/wiki/Artificial cardiac pacemaker
- [2] Wikipedia , *Human brain* [online], Available: http://en.wikipedia.org/wiki/Human_brain
- [3] AlMejrad, Ali S. (2010), "Human Emotions Detection using Brain Wave Signals: A Challenging", European Journal of Scientific Research, 44(4), pp 640-659
- [4] Wikipedia, *Brain–computer interface*. [online], Available: http://en.wikipedia.org/wiki/Brain%E2%80%93computer_interface
- [5] Wikipedia, *Electroencephalography* [online], Available: http://en.wikipedia.org/wiki/Electroencephalography
- [6] Wikipedia, 10-20 system (EEG) [online], Available: http://en.wikipedia.org/wiki/10-20_system (EEG) University of Moratuwa, Sri Lanka.

 Electronic Theses & Dissertations
- [7] Karunananda Asoka S. (2011). Software Agents and Swarm Intelligence, IT-5405 Lecture Notes, Katubedda: University of Moratuwa,
- [8] Wikipedia, *Complex adaptive system* [online], Available: http://en.wikipedia.org/wiki/Complex adaptive system#Overview
- [9] Nwana, Hyacinth S. (1996), *Software Agents: An Overview*, Knowledge Engineering Review, 11(3), pp 205-244
- [10] Michael Wooldridge, *An Introduction to Multiagent Systems*, 2nd Ed., Chichester, England, John Wiley & Sons Ltd, 2009
- [11] S. Russell and P. Norvig, *Artificial Intelligence: a Modern Approach*, 3rd Ed., Upper Saddle River, NJ, Prentice-Hall, December, 2009
- [12] George Rzevski et al., "Dynamic Pattern Discovery using Multi-Agent Technology," in *Proc. 6th WSEAS Intl.Conf. Telecommunications and Informatics*, Dallas, Texas,USA, 2007, pp. 75-81

- [13] A. Heraz and C. Frasson, "Predicting the Three Major Dimensions of the Learner's Emotions from Brainwaves," in *Procof World Academy Of Science*, *Engineering And Technology*, vol 25, pp 323-329, November 2007
- [14] I. Jraidi et al., "New Architecture of a Multi Agent System which Measures the Learner Brainwaves to Predict his Stress Level Variation," in *Proc. World Conf. E-Learning in Corporate, Government, Healthcare, and Higher Education*, Vancouver, Canada, 2009, pp. 2726-2733
- [15] J.Gonzalez-Sanchez et al., "ABE: An Agent-Based Software Architecture for A Multimodal Emotion Recognition Framework," in , 2011 9th Working IEEE/IFIP Conf. Software Architecture, Boulder, Colorado, USA, 2011, pp. 187-193,
- [16] Wikipedia, *Center for Complex Systems and Brain Sciences* [online], Available: http://en.wikipedia.org/wiki/Center for Complex Systems and Brain Sciences



Appendix A:

EEGLAB System

A.1. Sample Screens

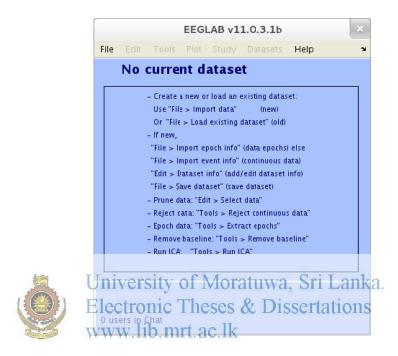


Figure A.1: EEGLAB GUI Main Interface (Source: http://sccn.ucsd.edu/)

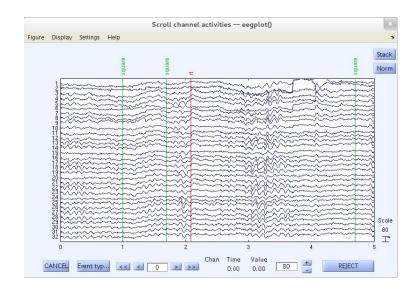


Figure A.2: EEG Signal Data view (Source: http://sccn.ucsd.edu/)

Appendix B:

Sequence Diagrams

B.1. Find Cluster Behavior Sequence

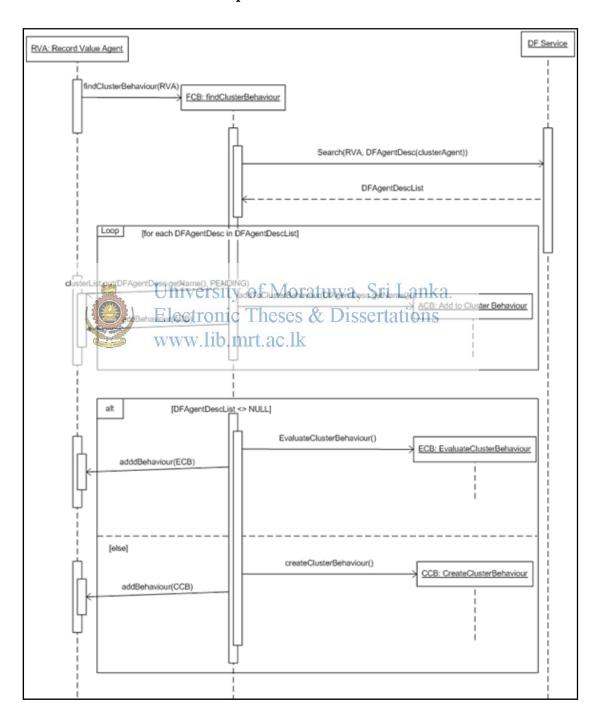


Figure B.1: Find Cluster Behavior Sequence

B.2. Add to Cluster Behavior Sequence




Figure B.2: Add to Cluster Behavior Sequence

B.3. Evaluate Cluster Behavior Sequence

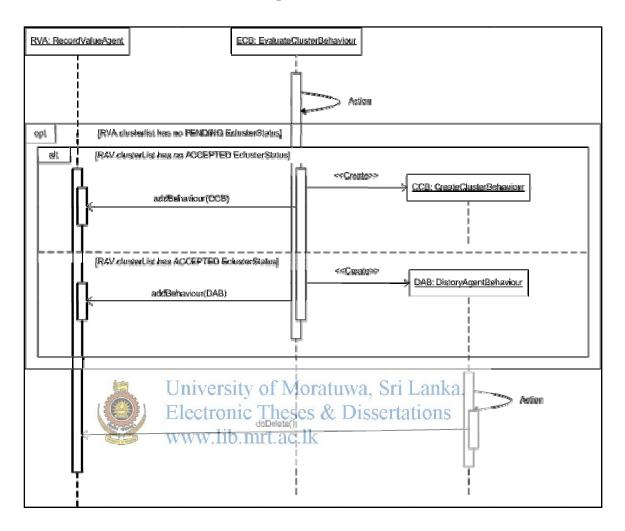


Figure B.3: Evaluate Cluster Behavior Sequence

B.4. Create Cluster Behavior Sequence

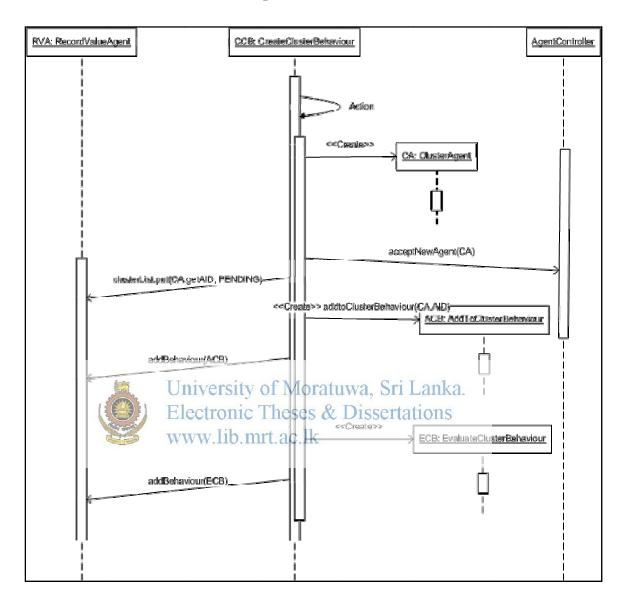


Figure B.4: Create Cluster Behavior Sequence

Appendix C:

Class Diagrams

C.1. High Level Class Structure

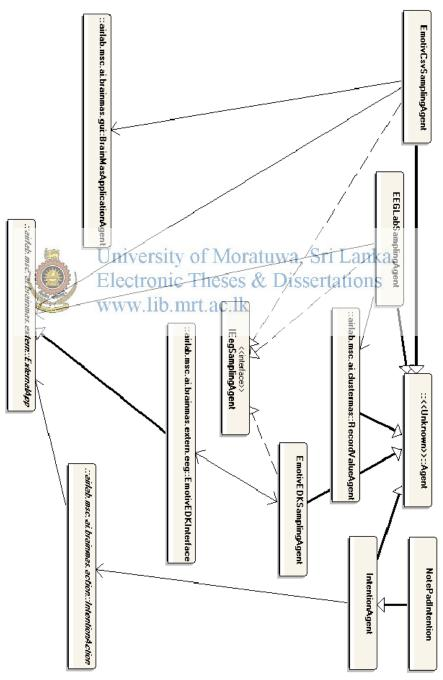


Figure C.1: High Level Package Structure

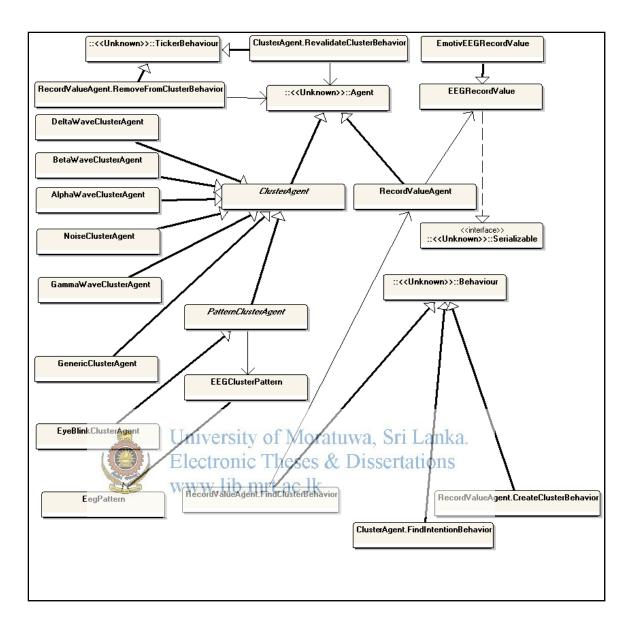


Figure C.2: Overall Class Diagram

C.2. Detailed Class Diagrams

C.2.1 EEG Source Data Acquisition

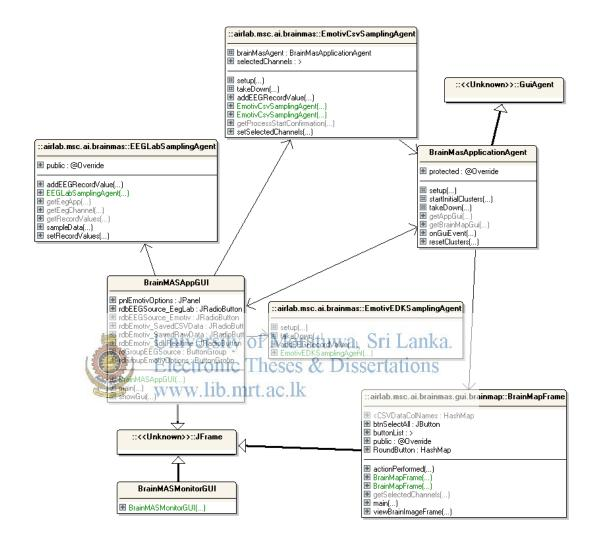


Figure C.3: Brain MAS Application classes

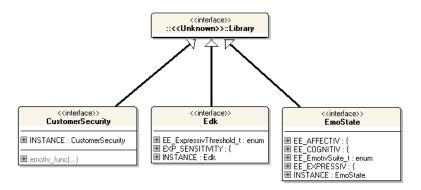


Figure C.4: Emotiv EDK Library Classes




Figure C.5: Emotiv CSV Reader Interface

C.2.2 Agent Behaviours

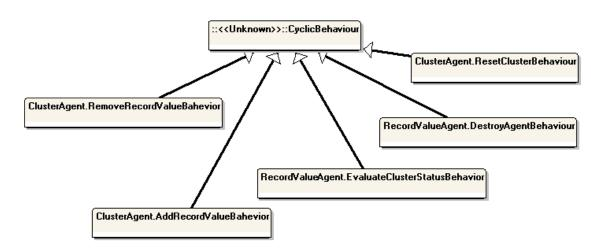


Figure C.6: Behaviors of Cluster Agent and Record Value Agent

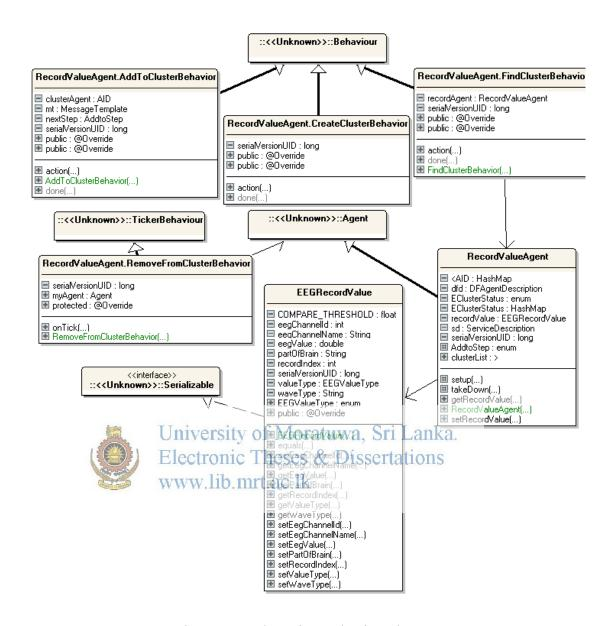


Figure C.7: Clustering Behavior Classes

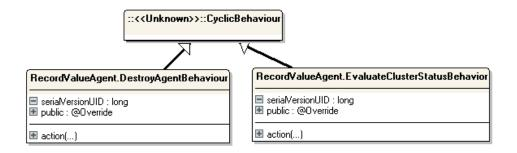


Figure C.8: RecordValueAgent Behaviors

C.2.3 Classes for Signal Plots and Graphs

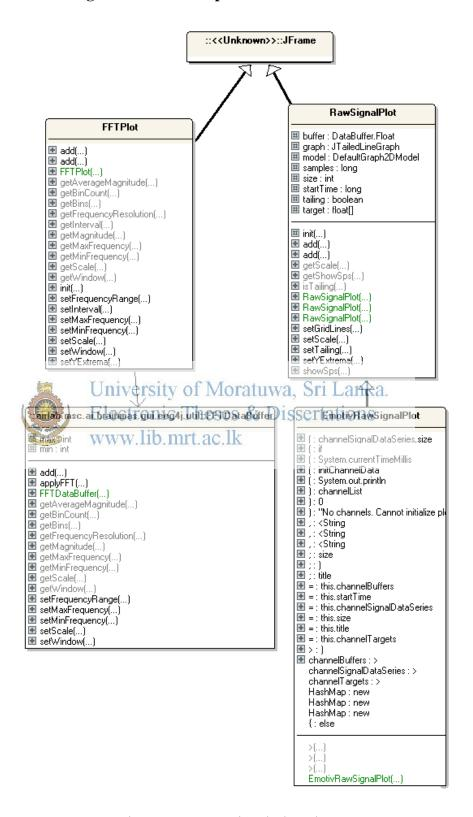


Figure C.9: Raw Signal Plot Classes

C.2.4 Exceptions

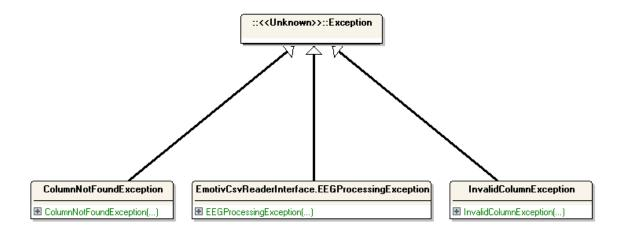


Figure C.10: Emotiv EEG Source Reading Exceptions

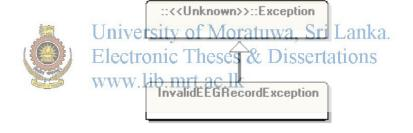


Figure C.11: Exception – Invalid EEG Record Exception

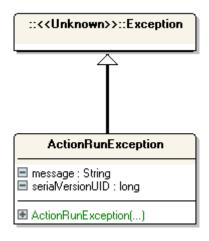


Figure C.12: Exception – Action Run Exception

C.2.5 Action Execution Classes

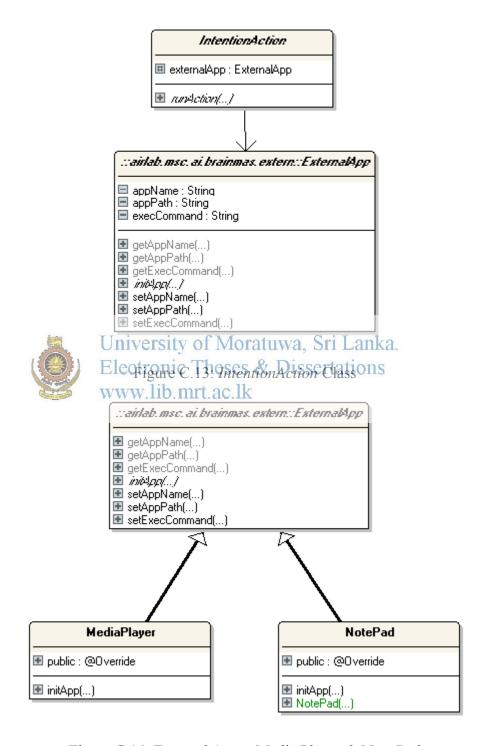


Figure C.14: External App – Media Player & Note Pad

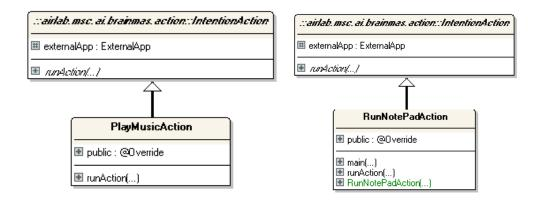


Figure C.15: Intention Action - Play Music & Run Note Pad Actions

C.3. BrainMAS Main Application Classes

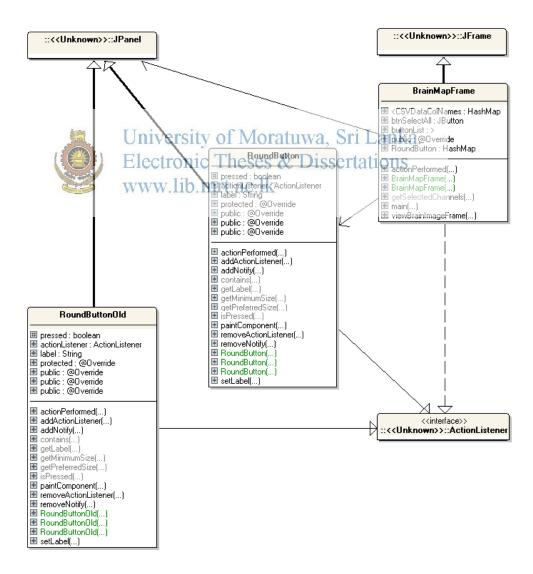


Figure C.16: Components of Channel Select Window

Appendix D:

Sample Screen Shots Of The System

D.1. Brain MAS Application Screens

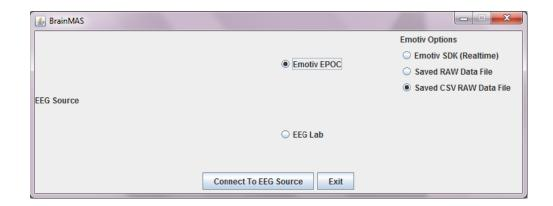


Figure D.1: Brain MAS EEG Source Selection

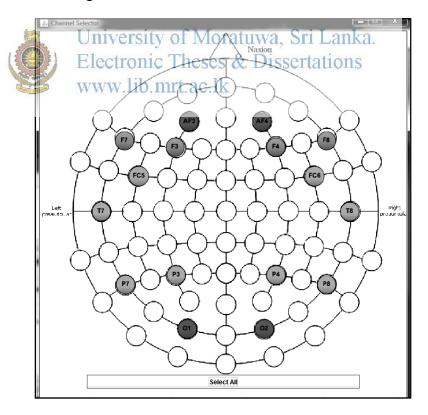


Figure D.2: EEG Channel Selection Window

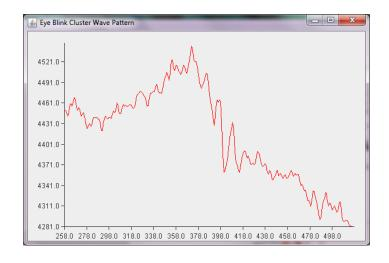


Figure D.3: Sample Cluster Signal Pattern Plot

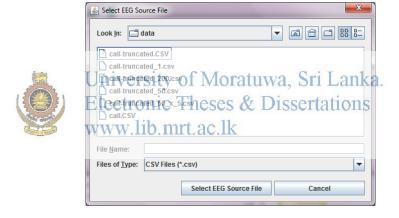


Figure D.4: EEG Signal Source File Selection

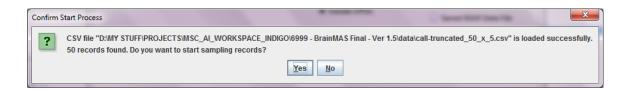


Figure D.5: EEG Source File Confirmation

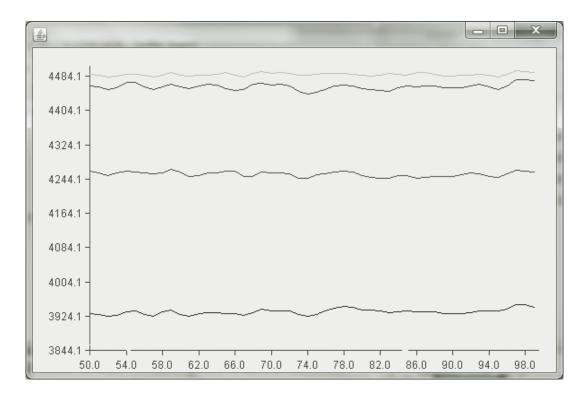




Figure D.7: Application Log - Source File Read

```
eeg_rec_val_48F7 : 6 Cluseter agents are present
eeg_rec_val_48F7 clusters found : 6
alpha-wave-cluster-agent : Rejected application from eeg_rec_val_49F7
gamma-wave-cluster-agent : Rejected application from eeg_rec_val_49F7
eeg_rec_val_48F7 : Sending cluster application from eeg_rec_val_49F7
eeg_rec_val_48F7 : Sending cluster application from eeg_rec_val_49F7
eeg_rec_val_48F7 : Sending cluster application from eeg_rec_val_28F7
noise-wave-cluster-agent : Recieved application from eeg_rec_val_28F7
eeg_rec_val_4FF3 : 6 Cluseter agents are present
eeg_rec_val_4FF3 : 6 Cluseter agents are present
eeg_rec_val_4F77 clusters found : 6
eeg_rec_val_4F77 clusters found : 6
eeg_rec_val_4F77 clusters found : 6
gamma-wave-cluster-agent : Recieved application from eeg_rec_val_50FC5
gamma-wave-cluster-agent : Recieved application from eeg_rec_val_50FC5
alpha-wave-cluster-agent : Recieved application from eeg_rec_val_36F3
alpha-wave-cluster-agent : Rejected application from eeg_rec_val_36F3
eeg_rec_val_48F7 : Sending cluster application from eeg_rec_val_48F7
delta-wave-cluster-agent : Rejected application from eeg_rec_val_48F7
delta-wave-cluster-agent : Rejected application from eeg_rec_val_48F7
eeg_rec_val_47F3 : Sending cluster application to - delta-wave-cluster-agent
eeg_rec_val_47F3 : Sending cluster application from eeg_rec_val_37F7
```

Figure D.8: Application Log - Agent Negotiation

D.2. JADE Platform Screens

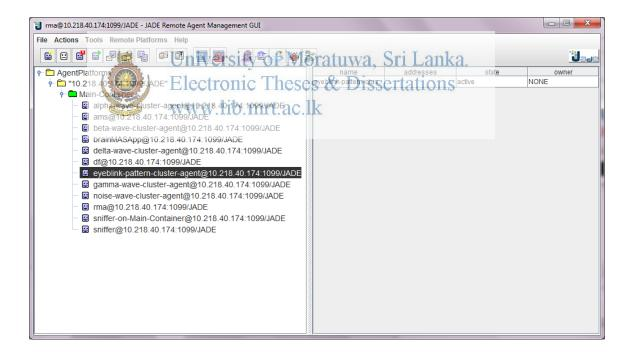


Figure D.9: JADE RMA Agent GUI - Platform

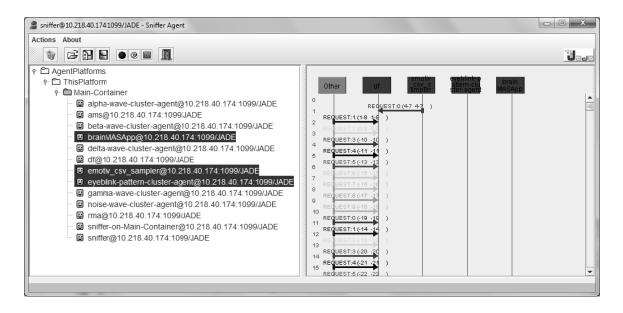


Figure D.10: Sniffer Agent - Initial State

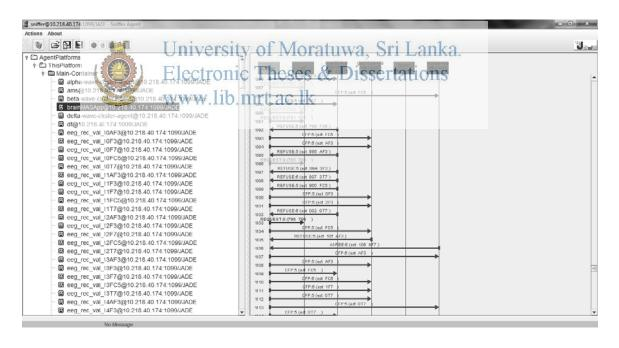


Figure D.11: Sniffer Agent - Record Value Agent Communication